

ICS 2017W23: Optimising outcomes from surgical treatment of the
frail and multimorbid older person

Workshop Chair: Adrian Wagg, Canada 13 September 2017 09:00 - 10:30

Start	End	Торіс	Speakers
09:00	09:10	Opening words	Adrian Wagg
09:10	09:30	What is frailty and who has it? How do I measure it?	Tomas Griebling
09:30	09:50	Does frailty and multimorbidity matter and can I improve things when I plan surgical treatment for my older patients?	Kathleen Hunter
09:50	10:10	How can I prevent, detect and best treat delirium in my frail older patients?	William Gibson
10:10	10:30	How can I make things the best after surgery in frail and multimorbid older women?	Adrian Wagg

Speaker Powerpoint Slides

Please note that where authorised by the speaker all PowerPoint slides presented at the workshop will be made available after the meeting via the ICS website www.ics.org/2017/programme Please do not film or photograph the slides during the workshop as this is distracting for the speakers.

Aims of Workshop

After this workshop, participants will be able to:

1. Identify, measure and screen for physical and cognitive frailty in older persons

2. Identify co-existing conditions which might be amenable to pre-operative intervention to achieve best outcomes following surgical treatments for lower urinary tract and pelvic floor dysfunction in frail older women.

3. Identify and implement post-operative interventions designed to improve outcomes from surgical intervention for lower urinary tract and pelvic floor dysfunction in women

Learning Objectives

Identify, measure and screen for physical and cognitive frailty in older persons 1.

2. Identify co-existing conditions which might be amenable to pre-operative intervention to achieve best outcomes following surgical treatments for lower urinary tract and pelvic floor dysfunction in frail older women.

Identify and implement post-operative interventions designed to improve outcomes from surgical intervention for lower 3. urinary tract and pelvic floor dysfunction in women

Learning Outcomes

Identify and use appropriate tools to identify cognitive and physical frailty in their patients.

Identify common comorbid conditions in older people which may be amenable to pre-operative intervention in order to prevent post operative poor outcomes

Put in place delirium prevention protocols, screen for and identify delirium in the post operative period and utilise appropriate order sets to initialise evidence informed treatment

Put in place protocols and guidelines for "elderly friendly" post operative care in order to minimise postoperative complications and ensure efficient delivery of post operative rehabilitation.

Target Audience

Physicians and surgeons

Advanced/Basic

Advanced

Suggested Reading

https://www.youtube.com/watch?v=hwz9M2jZi_o – delirium recognition https://www.youtube.com/watch?v=hwz9M2jZi o – delirium assessment https://www.youtube.com/watch?v=TKp3w9E4Fyc – modifiable factors in frailty

Other Supporting Documents, Teaching Tools, Patient Education etc www.garn-network.org/documents/WHITEBOOKONFRAILTY-USVERSION.pdf - the white book on frailty

Tomas L. Griebling, MD, MPH What is Frailty and Who Has It? How Do I Measure It? Frailty is a complex geriatric syndrome that can influence multiple aspects of older adult life as well as clinical care decisions. It is characterized by a deterioration of functional status if a variety of domains. Numerous associated and causative factors have been hypothesized which may predispose to development of frailty. These include increased inflammatory conditions that lead to underlying dysfunction or deterioration of organ-systems, and impaired cellular and tissue function leading to organ-system decline.

Multiple different systems have been developed to measure and assess frailty. One way to conceptualize development of frailty is through an 'accumulated deficit model'. Each additional loss of functional status or ability leads to greater summative levels of frailty. While this is a helpful way to think about how frailty can develop and progress, it can be difficult to accurately measure levels of frailty in this model. However, one of the more widely used and clinically validated systems is what has been termed the 'frailty phenotype' as outlined by Fried and colleagues. This conceptual model includes measureable changes in five functional domains that are associated with the development of the frailty syndrome including: 1) diminished walking time / gait speed; 2) decreased hand grip strength; 3) decreased levels of physical activity; 4) a sense of easy exhaustion with activity; and 5) unintended weight loss (> 10 pounds / > 4.55 kilos / > 5% total body weight) in the past year. Individuals who display three or more of these criteria are considered to be 'frail', those who demonstrate one or two are considered 'prefrail' or at increased risk, and those with none of the criteria are considered 'non-frail'.

Consideration of the level of frailty is important clinically because worse frailty has been linked to poorer outcomes from surgery and some other types of clinical care. Clinicians can easily measure a number of key frailty components as part of a routine assessment of geriatric patients. These including measures of functional abilities, gait speed, grip and weight. There has been an increasing interest in the relationship between changes in cognition and the development of frailty. Cognitive status is another parameter that can be readily measured as part of a routine clinical evaluation.

This presentation will highlight conceptual models and operational definitions of frailty, and will review validated measurement tools that can be incorporated as part of the geriatric assessment. The current literature on the utility of frailty measurement and predictive value of various measures will also be discussed.

Suggested Reading:

Fried LP, et al: Frailty in Older Adults: Evidence for a Phenotype. J Gerontol A Biol Sci Med Sci 2001; 56A: M1-M11 Leung SX, et al: Inflammation and Frailty in Older Women. J Am Geriatr Soc 2007; 55: 864-871 Studenski S, et al: Gait Speed and Survival in Older Adults. JAMA 2011; 305: 50-58

Kathleen F. Hunter PhD RN NP GNC(C) NCA

Does frailty and multimorbidity matter and can I improve things when I plan surgical treatment for my older patients?

With world wide population ageing, there is increased demand for urological and urogynecological surgical interventions, even for those patients who are frail or have multiple comorbid conditions. Surgery can be successful in this group from the perspective of patient satisfaction and improved quality of life. In frail older adults, the presence of poor physical function, geriatric syndromes, impaired cognition and poor nutrition can increase risk of poor outcomes even if comorbidity is low. To best use resources, the at risk group of older people who are frail need to be identifiable preoperatively.

Once a potential surgical patient is identified as frail, they should be referred for preoperative Comprehensive Geriatric Assessment (CGA). Team based CGA goes beyond the traditional preoperative assessment of comorbidity and medications, taking in to account medical, functional, psychological and social factors. Some factors, such as sarcopenia, the loss of skeletal muscle mass associated with ageing, are potentially modifiable preoperatively with nutrition and strength/balance interventions. This type of intervention part of "surgical prehabilitation". There is beginning evidence that CGA, along with preoperative intervention as well as post-operative follow-up can improve outcomes for frail older persons.

Recent research and guidance on preoperative integration of geriatric assessment and services in surgical care, including urological surgery, will be presented.

Suggested Reading:

Braude P et al: Evaluation and establishment of a ward based geriatric liaison service for older urological surgical patient: Proactive care of Older People undergoing Surgery (POPS) Urology. BJU Int 2016; doi.10.1111/bju.13526

Tang VL & Suskind AM: AUA Perioperative Management of the Older Urology Patient. AUA Update Series 2016: Lesson 36, 35.

Welsh TJ et al: Comprehensive geriatric assessment: a guide for the non-specialist. Intl J Clin Prac 2014; 68: 290-293. doi: 10.1111/ijcp.12313

Dr. Bill Gibson MBChB MRCP(UK)

How can I prevent, detect and best treat delirium in my frail older patients?

Delirium is an acute neuropsychiatric disorder, characterised by inattention and global cognitive dysfunction. It classically has an acute onset and fluctuant change in mental status. It is highly prevalent in hospitalised older adults, with up to 90% or older adults treated in ITU having delirium, and up to half of post-operative patients over 65 years old affected. Although the pathophysiology is not well understood, it is likely that a combination of factors associated with the ageing brain, including accumulated ischaemic insults, breakdown of the blood-brain barrier, and changes in neurotransmitter function and availability are involved in the development of delirium. Identified risk factors in the literature include greater age, with those aged over 80 at a five-fold increased risk compared to young adults and pre-existing cognitive impairment. The use of a simple, standardised diagnostic tool, the Confusion Assessment Method (CAM) will be outlined.

Delirium can be subdivided into **hyperactive** delirium, characterised by agitation, shouting, aggression, and upset, or **hypoactive** delirium, typically presenting with a patient who is flat or withdrawn, often described as "resting" or "sleeping" by staff, or "just not right". It is well recognised that hyperactive delirium has a lower mortality, most likely as it is far more easily recognised. Delirium is associated with negative outcomes for patients, including increased mortality, greater length of stay in hospital, and significant distress for patients and their families, as well as risks to staff and other patients. In addition, the occurrence of delirium is strongly associated with an increased risk of dementia in the future.

During this session the potential causes of a delirium diagnosis will be discussed, as well as the management of delirium. Wholesystem approaches to avoiding delirium in surgical patients, including pre-operative screening for cognitive impairment, elder friendly hospitals, avoidance of restraints, minimising inappropriate interventions such as urinary catheters, and observance of a day/night cycle within the hospital setting.

Suggested Reading

NICE (UK) Guidelines https://www.nice.org.uk/guidance/cg103

Fong TG, Tulebaev SR, Inouye SK. Delirium in elderly adults: diagnosis, prevention and treatment Nat Rev Neurol. 2009 Apr;5(4):210-20. doi: 10.1038/nrneurol.2009.24.

Dr. Adrian Wagg MB FRCP (Lond) FRCP (Edin)

How can I make things the best after surgery in frail and multimorbid older women?

As a higher proportion of people in the population survive into later life, the prevalence of urinary and faecal incontinence and pelvic floor dysfunction will rise. Likewise, the number of older men and women requiring surgery for their condition will also rise. Although the health of the baby boomer generation appears to be better than their forebears, a substantial proportion of older people suffer with either multimorbidity, frailty or both. Surgery for incontinence in older peope from the gynaecological, urological and lower GI perspective lacks data in multimorbid and frail older people. Case series have reported on surgical outcomes in people in their eighth and ninth decade of life but there are few data on post operative functional, cognitive and quality of life outcomes. The morbidity and mortality for older patients undergoing anti-UI procedures appear to be similar to those of other major non-cardiac surgical procedures. Mortality is inconsistently associated with increased age, and most strongly related to cardiac or cancer complications. Many studies do not uniformly control for the impact of comorbidity on mortality. Although some single institution cases series have reported excellent surgical results the findings of these case series should be considered with caution because they tend to describe healthy well-selected patients undergoing procedures at specialised centres. The true risk of surgery in older patient is likely higher than that reported. It si clear that fraility is associated with poorer outcomes from surgery, so proactive identification seems pertinent, to allow for early discharge planning and coordination. This can be done with simple screening tools or a fraility index can be derived from administrative data.

In addition to pre - and per-operative management, it is increasingly important to ensure that post operative care and early, proactive rehabilitation to discharge is undertaken. As much as interventions for older people in any environment needs to be multicomponent, a multiprofessional approach to identification and active management of poet operative older people needs to be taken. This includes delirium prevention, detection and management, early mobilization, associated with reduced length of stay a reduction in complication, nutrition and early removal of catheters and lines, in addition to active bowel and bladder management. There is emerging evidence for the benefit of a geriatric liaison service in the identification and management of post operative patients.

Suggested reading:

BJU Int. 2016 May 11. doi: 10.1111/bju.13526 Med J Aust. 2016 Nov 21;205(10):S12-S15.

ELORENC





Educational Objectives

FLORENCE

Discuss frailty as one of the major geriatric syndromes

What is it?

- Review conceptual models of frailty
- Compare and contrast these theoretical frameworks •

Who has it?

- Examine prevalence data
- Outline risk factors for frailty in older adults •

How do I measure it?

- List assessment methods for components of the syndrome
- Describe clinical use of assessment tools

What is Frailty?

ELORENCE

Frailty is a geriatric syndrome Multifactorial condition Associated with aging Various clinical outcomes and effects Comorbidity Underlying diseases or disorders Progression of comorbidities may lead to frailty Disability Need for assistance to perform activities Activities of daily living (ADLs) Instrumental activities of daily living (IADLs)

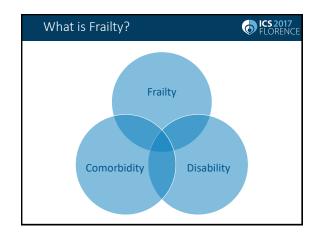
May be an outcome of progressive frailty

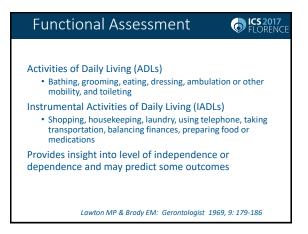
What is Frailty?

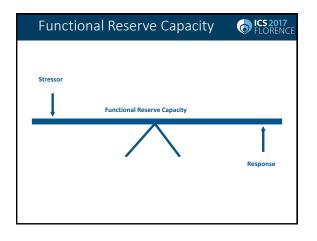
ELORENC

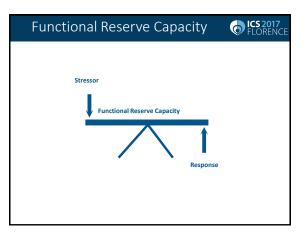
More commonly associated with aging Frailty can occur at any age Young and middle-aged Linked to comorbidity Neurologic conditions Immunological conditions **Rheumatological conditions**

> Not inevitable Not considered normal part of aging







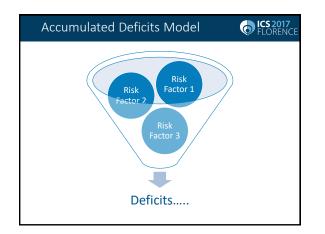


	ue of Functio	n of ICS 20 FLORE
Functional Status at Age 70	Average Life Expectancy (years)	Annual Health Care Costs (\$)
Independent	14.3	\$4600
IADL Deficit Only	12.4	\$8500
1+ ADL Deficit	11.6	\$14,000

Frailty Phenotype Model	FLORENCE
Five (5) hallmark features of frailty	
Unintended weight loss (≥ 10 pound	s / year)
Low levels of physical activity	
Easy exhaustion	
Diminished handgrip strength	
Reduced walking speed	
≥ 3 characteristics = Frail	
1-2 characteristics = 'Pre-frail'	
0 characteristics = Not frail	
Fried LP et al: J Gerontol A Biol Sci Med Sci 2001	; 56A: M146-M156

Frailty Phenotype Model	, Ce
Frailty Phenotype model	
Validation study	
5,317 community based older adults	
> 65 years	
Men and women	
Overall prevalence 6.9%	
Subjects followed longitudinally	
Incidence of new onset frailty 7.2% at 4 years	
Fried LP et al: J Gerontol A Biol Sci Med Sci 2001; 56A: M146-M156	

Accumulated Deficits Model



Accumulated Deficits Model Deficit Accumulation Index (DAI) 39 different variables Each assessed in terms of function or status Leads to numeric scoring Utility in clinical practice versus in research settings Simple numerical summation may not reflect subtle factors associated with frailty Cohen RR, et al: J Am Geriatr Soc 2012; 60: 1609-1615

Cognition and Frailty

FLORENCE

- Increased recognition of the role of cognition as a component of frailty
- Additive versus synergistic effect as a hallmark component of the frailty syndrome
- Not necessarily included in some of the published assessment tools
- Often added to other assessment tools



Who has Frailty? ICS 2017 FLORENCE Frailty Phenotype model Validation study

5,317 community based older adults > 65 years

Men and women

Overall prevalence 6.9% Subjects followed longitudinally Incidence of new onset frailty 7.2% at 4 years

Fried LP et al: J Gerontol A Biol Sci Med Sci 2001; 56A: M146-M156

Who has Frailty? Links to frailty and biomarkers Atrial fibrillation and other cardiac arrythmias Mobility Life-space analysis Not mobile outside neighborhood at least 4 times weekly = 1.7 times more likely to be frail (p<0.005) Homebound had 3x increase in mortality

Xue QL, et al: Am J Epidemiol 2008; 167: 240-248

EL ORENCI

Who has Frailty?

FLORENCE

Hormonal deficiencies

- No single abnormality directly linked to frailty
- Multiple deficiencies may be associated Study of 494 women 70-79 years old Testosterone, insulin-like growth factor-1 (IGF-1), dehydroepiandrosterone (DHEAs) Single deficiency showed trend toward frailty Two or three = OR 2.79 (95% CI 1.06 – 7.32)

Cappola AR, et al: J Gerontol A Biol Sci Med Sci 2009; 64A: 243-248

Who has Frailty?

Muscle Strength and Bone Health

Decreased musculoskeletal strength linked to several components of frailty (gait speed, activity, grip)

- Cross-sectional analysis (Women's Health Initiative)
- 250 women 76-86 (mean 79.6 ± 2.7)
- Frailty prevalence 6.8%
- Sarcopenia + either osteoporosis or osteopenia → OR = 6.4; 95% CI = 1.1 - 36.8)

Frisoli A, et al: Bone 2011; 48: 952-957

Who has Frailty?

FLORENCE

Inflammation and Frailty

Increased levels of inflammation associated with frailty (biomarkers)

Women's Health & Aging Study - 558 women

- WBC and IL-6 independently associated with frailty
- Top tertile WBC: OR 3.15 (95% CI = 1.34 7.41)
- Top tertile IL-6: OR 2.81 (95% CI = 1.19 6.64)
- Combined: OR <u>9.85</u> (95% CI = 3.04 31.99)

Leung SX: J Am Geriatr Soc 55:864-871, 2007

ELOBENC Who has Frailty? Biomarkers INCREASED **Biomarkers DECREASED** Insulin like growth factor C-reactive protein (ILG-1) **D-dimer** Growth hormone (GH) Fibrinogen Dehydroepiandrosterone IL-6 (DHEA) WBC **Glucose tolerance** Metabolic syndrome Diabetes mellitus

Arch Intern Med 162:2333-2342, 2002

FLORENC



How is Frailty Assessed?

Questionnaires

- Use of survey instruments alone likely inadequate
- Debate over which instrument(s)
- Do these measure all components of frailty?
- Comprehensive Geriatric Assessment (CGA)
- Measures multiple domains in addition to frailty
- Time and resources
- Component Analysis (individual factors)
- Validated assessment tools

Kim H, et al: Gerontol Geriatr Int 2013; 14: 78-83 Sünermann S, et al: Eur J Cardiothorac Surg 2011; 39: 33-37

Hov	w is Frail [:]	ty Asses	ssed?	(FLO
Grip	<u>Strength</u>				
• н	and dynar	nometer			
_			S		
	Male BMI	Cutoff	Female BMI	Cutoff	
	Male BMI ≤ 24	Cutoff ≤ 29	Female BMI ≤ 23	Cutoff ≤ 17	
	≤ 24	≤ 29	≤ 23	≤ 17	
	Grip • H • D	Grip Strength Hand dynar Dominant h 	Grip Strength Hand dynamometer Dominant hand 	Hand dynamometer	Grip Strength Hand dynamometer Dominant hand

How is Frailty Assessed?

6 FLORENCE

Easy Exhaustion

- Measure of poor endurance
- Self-reported

CES-D (Centers for Epidemiological Studies Depression) scale questions

- "I felt that everything I did was an effort"
- "I could not get going"

Criterion is positive if at least one (1) condition is present for 3 days or more during last week

Fried LP et al: J Gerontol A Biol Sci Med Sci 2001; 56A: M146-M156

How is Frailty Assessed?

Low Physical Activity

- Questionnaire assessment
- Minnesota leisure Time Physical Activity
 Questionnaire
- Time spent in each activity recorded in minutes for past 2 weeks – then multiplied by activity score
- Half of total all activities in kilocalories per week

Criterion is positive if weekly activity is: Male < 383 kcal/week

Female < 270 kcal/week

Fried LP et al: J Gerontol A Biol Sci Med Sci 2001; 56A: M146-M156

LCS 2017

How is Frailty Assessed? FLORENCE

Gait Speed and Mobility

- Important for independent toileting
- 'Get Up and Go Test'
 - Stand from chair, walk 3 meters, turn, return and sit down
 - Allowed to use mobility assistive devices (walker, cane)
 - Measures quadriceps strength, mobility, gait, balance, transfers, and ability to follow instructions
 - Timed vs. untimed
 - ≤ 10 seconds most adults • 11-20 seconds – normal for frail older adults

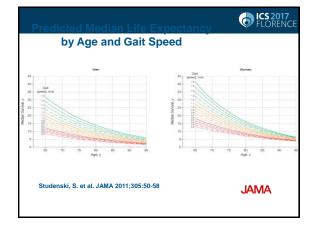
Podsiadlo D & Richardson S: J Am Geriatr Soc 1991, 39: 142-148

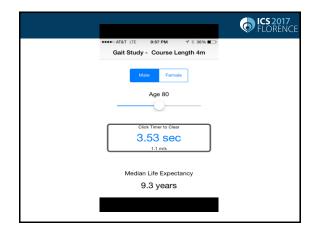
110 10 13 11			V FLORENCE				
Gait Speed							
Cutoffs to w	alk 4.57 m (15	feet)					
Height / male (cm)	Cutoff (sec)	Height / female (cm)	Cutoff (sec)				
≤ 173 cm	≥ 7 (0.65 m/sec)	≤ 159	≥ 7 (0.65 m/sec)				
> 173 cm	≥ 6 (0.76 m/sec)	> 159	≥ 6 (0.76 m/sec)				
	Fried LP et al: J Geront	ol A Biol Sci Med Sci 20	01; 56A: M146-M156				

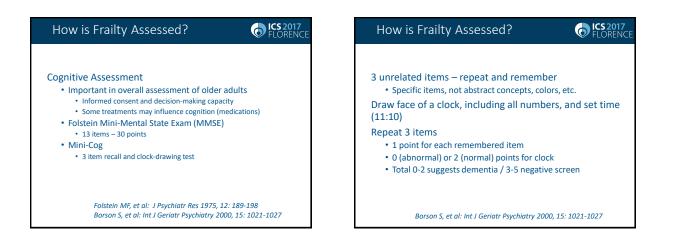
How is Frailty Assessed?

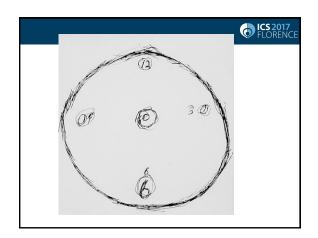



FLORENCE 0.7 m/second 1.4 m/second








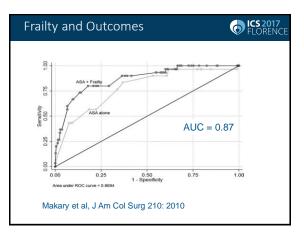












Summary

FLORENCE

- Frailty is a very common geriatric syndrome
- Several conceptual models exist
- Overall prevalence in community-dwelling older adults is about 7%
- Frailty is related to but not synonymous with comorbidity and disability



Summary

- Frailty typically assessed by contributory components
- Each has validated measures
- Specific validation tools depend on conceptual model
- All have advantages and disadvantages (clinical versus research use)
- Important to consider frailty due to impact on outcomes



FLORENCE



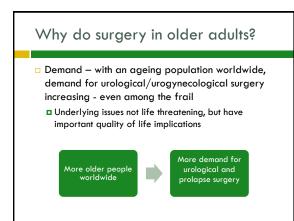
DOES FRAILTY AND MULTIMORBIDITY MATTER? PLANNED CARE FOR SURGICAL TREATMENT OF FRAIL OLDER PATIENTS

Kathleen F Hunter PhD RN NP GNC(C) NCA Associate Professor, Faculty of Nursing, University of Alberta Nurse Practitioner, Specialized Geriatrics (Glenrose Hospital) Assistant Adjunct Professor, Division of Geriatric Medicine UoFA

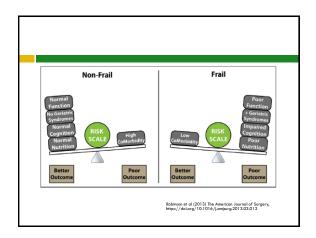
ICS 2017 Florence Workshop 23

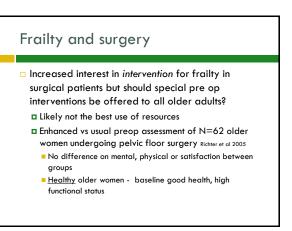


Kathle	en Hunter	
	Affiliations to disclose: Trial participation (site coinvestigator) Astelles PILLAR Research grant (coinvestigator) - SCA 	
	Funding for speaker to attend: Entry to speaker to attend: x SefF-sunded x Institution (non-industry) funded - University of Alberta Division of Geriatric Medicine and Professional Expense Reimbursement x Sponsored by:	
		©ICS










Going forward

- Identify frailty
 - Not just age alone as criteria
- Refer those who are frail for Comprehensive Geriatric Assessment preoperatively
 - Geriatrician/geriatric team more comprehensive view of risk than traditional pre-op assessment
- Sarcopenia (loss of skeletal muscle mass) potentially modifiable preop with nutrition and strength/balance interventions – "surgical prehabilitation"
- AUA need to address frailty, delirium risk, functional status and decision making capacity preop in addition to comorbidity and medications Tang & Suskind 2016

Comprehensive Geriatric Assessment

- Comprehensive review of medical, functional, psychological and social
- Holistic, multidimensional, interdisciplinary
- Involves geriatrician and specialized geriatric team BGS Fit for Frailty 2014

prehe	nsive Geriatric /	Assessment
Table 1 Domai	ns of health	
Physical medical conditions	Comorbid conditions and disease severity Medication Review Nutritional status Problem list	
Mental health conditions	Cognition Mood and arxiety Fears	
Functioning	Core functions such as mobility and balance Activities of daily living Life roles that are important to the patient	
Social circumstances	Social networks: informal support available from family, the wider network of friends and contacts, and statutory care Poverty	
Environment	Housing: comfort, facilities and safety Use or potential use of 'telehealth' technology Transport facilities Accessibility to local resources	Welsh et al 2014



POPS 2007

- Proactive care of older people undergoing surgery (POPS) Harari et al 2007
- Development and modelling phase
 - Observational cohort of 65+ undergoing elective surgery, exploratory evaluation of before/after comparison
 - Referrals from GPs even those pts deemed "medically unfit"
 - Elective orthopedic patients n= 54 in each group (pre POPs and POPs)
 - Developed a referral guidance and pathway
 - Individualized interventions preop, post op and post discharge

Table 2. Referral guidance (pre-operative risk assessment) for POPS POPS accepts referrals of patients aged 65 years and over who are awaiting surgery with *any* of the following risk factors: • Uncontrolled hypertension (BP above 160/90) Recent history of myocardial infarction (in the past 2 years) Unstable angina Undergoing treatment for heart failure Poorly controlled diabetes Previous stroke Currently taking Warfarin Chronic lung disease, which you consider may put your patient at risk Poor nutritional status (BMI<20, or weight loss of 5 kg or more over past 6 months) Two or more falls from standing height in the past year Significant memory problems, or history of confusion, or known dementia Ne eds personal help with Getting to the toilet • Moving from bed to chair Harari et al Standing up Dressing 2007 Walking Likely to need a complex discharge package

POPs 2007 Interventions

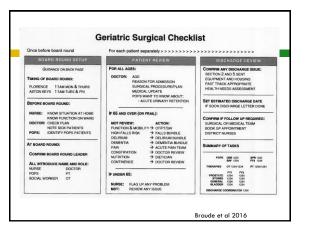
- Preop
 - Assessed by POPs team (geriatrician, nurse specialist, OT, PT, SW)
 All patients: preop home exercises, nutrition, relaxation
 - techniques, pain management
- Postop
 - $\hfill\square$ Geriatrician and nurse reviewed pts on ward
 - Early detection/rx of med complications, early mobilization, pain mgmt, bladder-bowel fx, nutrition, discharge planning
- Post discharge
 - Therapy visit for fx problems, outpt review of medical problems
 - Linking to other services: e.g. falls program, continence service

POP 2007 Outcomes

- POPs group had more preop comorbidity, but fewer post op medical complications
- Improvements in: pressure ulcers, pain control, early mobilisation and inappropriate use of urinary catheters
- LOS reduced by 4.5 days, fewer delayed discharges

POPs – Urology 2016

- Embedding of a geriatric liaison service for elective and emergency urology patients 65 and older Braude et al 2016
- □ Phase 1: control month n=112
 - Started daily round, weekly multidisciplinary meeting, targeted geriatrician led ward rounds
- Phase 2: intervention month n=130
 - Quality improvement, created Geriatric Surgical Checklist to standardize intervention and identify pts needing CGA, collaboration between surgical and geriatric medicine teams



POP – Urology 2016 Outcomes

Patient outcomes

- Reduced LOS in intervention group (4.0 days vs 4.9 for control)
- Significantly decreased medical and surgical complications in intervention group
- Non-significant reductions in cancellations, unplanned readmissions
- Survey of staff who participated in board round baseline, 1 and 6 months
 - Improved understanding of roles
 - Staff felt more involved, helped identify CGA issues

Take-aways

- Frail surgical patients can benefit from CGA and involvement of the geriatric service in their care preoperatively as well as postoperatively
- Beginning evident that integration of geriatric services with surgical services contributes to positive outcomes

Select References

BGS (2014). Fit for frolity: consensus best practice guidance for the care of older people living with frolity in community and outpatient settings. London: British Geriantic Society. http://www.bgs.orguid.companging/HHfH, fullpld Branch, G., Chilacombe, B., Harrori, D., Dhasi, J. (2016). Evaluation and estabilizent of a ward based geriantic liaison service for older unological sugrical patients Proactive care of Older People undergings Surgery (POP3). Unology, B.U. International, doi: 10.1111/bj.13526
Harrori, D., Hopper, A., Dhesi, J., Babic-Illiman, G., Lockwood, L., Marrin, F. (2007). Proactive care of older people underging Surgery (POP3). Unology, B.U. International, doi: 10.1111/bj.13526
Harrori, D., Hopper, A., Dhesi, J., Babic-Illiman, G., Lockwood, L., Marrin, F. (2007). Proactive care of older people underging surgery (POP3). Designing, embedding, evoluting and funding a comprehensive geriantic assessment service for older leteritive surgical patients. Age & Ageing, 36, 190-196.

Arguna parents. Age & Ageing, 36, 190-196. Partridge, J.S.I, Harari, D., Martin, F.C., Dhesi, J.K. (2014). The impact of pre-operative comprehensive geriatric assument on postoperative outcomes in older patients undergoing surgery: a systematic review. Anaesthesia, 69[Suppl.1], 8-16.

Tang, V.L & Suskind, A.M. (2016). AUA Perioperative Management of the Older Urology Patient. AUA Update Series. Lession 36, Vol 35.

Welsh, TJ, Goron, A.L., Gladman, J.R. (2014). Comprehensive geriatric assessment: a guide for the non-specialist. The International Journal of Clinical Practice, 68(3), 290-293. doi: 10.1111/ijcp.12313

FLORENCE

FLORENCE

FLORENCE

How do I identify, prevent, and best treat delirium in my frail older patients?

Dr. Bill Gibson MBChB MRCP Assistant Professor, Division of Geriatric Medicine University of Alberta

Delirium Constraints of the second se

Disturbance in attention (ie, reduced ability to direct, focus, sustain, and shift attention) and awareness.

Change in cognition (eg, memory deficit, disorientation, language disturbance, perceptual disturbance) that is not better accounted for by a preexisting, established, or evolving dementia.

The disturbance develops over a short period (usually hours to days) and tends to fluctuate during the course of the day.

There is evidence from the history, physical examination, or laboratory findings that the disturbance is caused by a direct physiologic consequence of a general medical condition, an intoxicating substance, medication use, or more than one cause.

Epidemiology

Common

- 1-2% in the community
- Between 6% and 56% of hospital inpatients
- 15 53% of post-surgical patients over 65
- Up to 90% on ITU

Pathophysiology

DSM V Criteria

Not well understood Neurotransmitter hypothesis Inflammatory hypothesis Hormonal changes Blood-brain barrier changes Functional reserve

FLORENC

Risk factors	FLORENCE
Age (Over 80 OR 5.22) ¹ Pre-existing cognitive impairment (OR 8.97) ¹ Fracture (OR 6.5) ¹ Coexisting neurological disease (PD, MS, CVD) ² Previous delirium ² Visual or hearing impairment ² Urinary Catheter ²	
1992 Feb 12;267(6);827-31 Jointur Soc, 45 (1997), pp. 174-178	

FLORENCE

Causes Causes Constitution (alcohol) discomfort (pain, retention) Drugs, dehydration, detox (alcohol) discomfort (pain, retention) Electrolytes, elimination problems (constipation), environment

Lungs (hypoxia), lack of sleep

Infection, infarction (heart or brain), iatrogenic

Restraints, restricted movement, renal failure

Injury, impaired sensory input, intoxication

Unfamiliar environment


Metabolic, metastases, medications

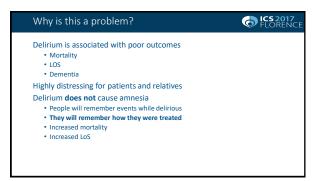
Clinical features Clinical features

Hyperactive Hypoactive "High" Flat Shouting Withdrawn Aggressive Quiet Agitated Resting Upset Just not themselves

Other features


Plucking behaviours Disordered sleep cycle Hallucinations (rare) Delusions





	FLORENCE
CALM	KEEP
THE	CALM
NURSES	AND
DOWN	CARRY

The reaction to an "aggressive" patient is often	FLORENCE
Shouting at them	
Trying to sit them down	
Getting several people in the room	
Standing over them	
Restraints	
Calling security	
These just make things worse	










	FLORENCE	Identify the cause	FLORENC
		Urinary retention	
		Pain	
		New drugs	
re is no trouble		Old drugs	
reat or grave		Missing drugs	
not be		Bowels	
diminished by	Contraction (2)	Infection	
cup of tea	Hannes and	Glucose	
Bernard-Paul Heroux			

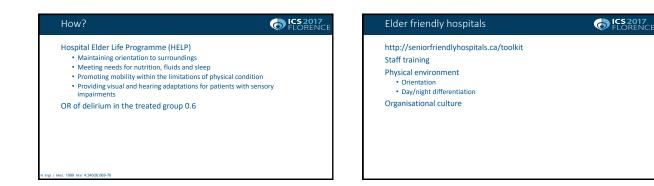


Pharmacological Management	FLORENCE	FLOREN
Avoid benzodiazepines		
Paradoxical agitation		
Olanzapine 2.5mg		
Haloperidol 0.5mg		
Quetiapine 12.5mg		
Respiridone 0.5mg		
rnice.org.uk/guidance/cg103 cother.2006 Nov-40111:1966-73		

Can we?	FLORENCE
Up to 40% of cases of delirium in inpatients are preve	entable

r Soc. 2001 May;49(5):516-22 iol. 2016 Aug;53(6):4046-4053





Preoperative and in-reach geriatric consultDelirium is common, distressing, dangerous, and preventable• R of delirium 0.64 in the consult groupDesign your systems to cope with the fact that many of your patients are old, frail, and at riskNo evidence to support prophylactic antipsychoticsIdentify patients at risk of delirium before surgery and minimise those risksLimited evidence on medical than surgical wardsRisk assessmentEarly identificationEarly identification	Individual patients?	FLORENCE	Conclusion	FLORE
No evidence to support prophylactic antipsychotics Limited evidence for the use of melatonin at night • Better evidence on medical than surgical wards Risk assessment Early identification	Preoperative and in-reach geriatric consult		Delirium is common, distressing, dar	gerous, and preventable
Better evidence on medical than surgical wards risks risks	<u> </u>			e fact that many of your patients
Early identification	Better evidence on medical than surgical wards			efore surgery and minimise those
	rr5oc. 2001 May;49[5]:516-22			

FLORENCE Set up your team to prevent, identify, and treat delirium

Use a simple screen such as CAM

Arrange the inpatient environment to reduce the risk • Day/Night • Big clocks and calendars • Family photographs • Introduce yourselves

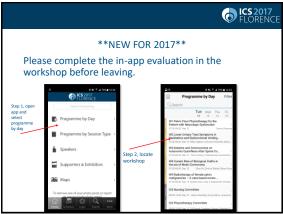
Involve your geriatrician colleagues

Use appropriate pharmacotherapy

gnore the lady who's being nice and quiet Use benzodiazepines	Don't	FLOREN
Use benzodiazepines	Ignore the lady who's being nice and quiet	
	Jse benzodiazepines	
Fie your patients to the bed	Fie your patients to the bed	

FLORENCE



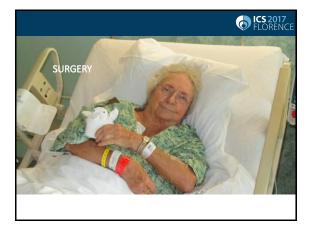




FLORENCE

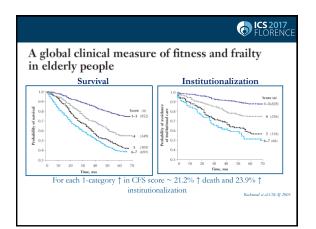
- A shortened version of the handout has been provided on entrance to the hall
- A full handout for all workshops is available via the ICS website.
- Please silence all mobile phones
- Please refrain from taking video and pictures of the speakers and their slides. PDF versions of the slides (where approved) will be made available after the meeting via the ICS website.

Affiliations to disclose [†] :	
none either directly or indirectly relat presentation	ted to this
1 All financial ties (now the list your) that you may have with any backwase organization with respect to the subject Funding for speaker to attend:	s mentioned during your presentation
X Self-funded	
Institution (non-industry) funded	
Sponsored by:	




Frailty as a Predictor of Surgical Outcomes					
in Older Patients	Non-Frail	Intermediate	Frail*		
Age (yr)	(58.2%) 71 (67-94)	(31.3%) 75 (65-92)	(10.4%) 76 (65-94)		
Female Sex (%)	67.6	52.7	41.9		
Post-operative complications	1.0	2.06 (1.2-3.6)	2.54 (1.1-5.8)		
Length of stay	1.0	1.49 (1.2-1.8)	1.69 (1.3-2.2)		
Institutionalized	1.0	3.2 (1.0-9.9)	20.5 (5.5-76)		
* FRAILTY defined by the p	hysical phenotype crite	ria proposed by Fried	Makary et al JACS 2010		







	Domain	Coding	
1	Diabetes mellitus	Insulin dependent diabetes mellitus or non-insulin dependent diabetes mellitus	
2	Functional status	Partially dependent or total dependent	
3	Respiratory problems	Chronic obstructive pulmonary disease or current pneumonia	
4	Congestive heart failure	Congestive heart failure	
5	Myocardial infarction	Prior myocardial infarction	
6	Other cardiac problems	Previous percutaneous coronary intervention or coronary surgery or angina	
7	Hypertension	Hypertension requiring medication	
8	Peripheral vascular disease	Peripheral vascular disease or resting pain	
9	Impaired sensorium	Impaired sensorium	
10	Cerebrovascular disease	Transient ischemic attack or cerebrovascular accident	BJOG. 2016 Feb; 123(3): 455-46
11	Cerebrovascular disease with neurologic deficit	Cerebrovascular disease with deficit	

						FLOREN
	N	Clavian IV complication	Wound complication	Any complication	Mortality	
All patients						
0	44,045	0.98	2.41	3.71	0.06	
0 to 0.09	9341	1.55	3.04	4.79	0.27	
0.1 to 0.19	2555	2.97	5.21	6.69	0.23	
0.2 to 0.29	7930	2.03	3.44	5.09	0.25	
0.3 to 0.49	2110	3.74	4.98	8.01	0.57	The ability to predict adverse outcomes
≥ 0.5	124	7.26	4.84	14.52	3.23	was greatest when age, ASA class, functional status, and the modified
P-value		< 0.001	< 0.001	< 0.001	< 0.001	frailty index are used in combination
Denominator ≥ 6						
0	25,610	0.91	2.40	3.71	0.04	
0 to 0.09	9341	1.55	3.04	4.79	0.27	
0.1 to 0.19	2555	2.97	5.21	6.69	0.23	
0.2 to 0.29	356	4.78	5.90	9.55	1.12	
0.3 to 0.49	72	12.50	9.72	19.44	5.56	
≥0.5	1	100.00	0.00	100.00	0	BJOG. 2016 Feb; 123(3): 455-
P-value		< 0.001	< 0.001	< 0.001	< 0.001	







<text><list-item><list-item><list-item><section-header>

Risk factors for pulmonary complications

ELORENCE

Patient related factors

- Age >60
- COPD
- ASA class II or greater
- Functional dependence
- CHF • OSA
- Pulmonary hypertension
- Current smoking
- Preoperative sepsis
- Weight loss >10% in 6/12
- Serum albumin < 35g/L
- Blood Urea > 7.5mM
- Serum Creatinine > 133μM

Surgery related factors

- Operation time > 3h
- Surgical site
- Emergency surgery
- GA
- Perioperative transfusionResidual neuromuscular
- blockade after an operation


Avoiding pulmonary complications of ICS 2017 FLORENCE

Preoperative optimization of pulmonary function in patients with COPD and asthma that is not well controlled

Smoking cessation, up to 8 weeks pre-operatively

Preoperative intensive inspiratory muscle training – limited data from CABG surgery





Functional assessment

Any reported deficits in vision, hearing, or swallowing should be documented.

All patients should be asked about history of falls ("Have you fallen in the past year?").

Assess for limitations in gait and mobility using the Timed Up and Go Test,

Any person demonstrating difficulty rising from the chair or requiring more than 15 seconds to complete the test is at high risk for falls. 30-day mortality more strongly predicted by functional status than age Impaired mobility in elderly patients has been linked to increased risk of postoperative delirium and surgical site infections with MRSA.

ELORENC

more independent preoperative functional status strongly predicts both better postoperative function (in terms of ADLs and instrumental ADLs) and shorter recovery periods after major abdominal surgery

> Ann Surg 2009;250:449–455 J Am Geriatr Soc 2010;58:527–532 J Am Coll Surg 2011;213:37-42; discussion 42 44 J Am Coll Surg 2004;199:762–772.

	ICS 2017 FLORENCE
	Instrumental Activities of
Activities of Daily Living	Daily Living
Bathing	Telephone ability
Dressing	Shopping
Toileting	Food preparation
Transferring	Housekeeping
Continence	Laundry
Feeding	Transportation
	Medication
	management
	Handling finances

FLORENCE Nutrition Document height and Document patients with weight and calculate severe nutritional risk if they body mass index (BMI) exhibit any of the following: BMI <18.5 kg/m² Measure baseline serum Serum albumin 30 g/L (with no evidence of hepatic or albumin and prealbumin levels. renal dysfunction) Unintentional weight loss 10% to 15% within 6 months. Inquire about unintentional weight loss in the last year. Ann Surg 2009;250:338–347 Clin Geriatr Med 2008;24:573–583 Clin Nutr 2006:25:224–244

Nutrition

FLORENCE

Patients at severe nutritional risk should, if feasible, undergo a full nutritional assessment by a dietician to design a perioperative nutritional plan to address deficits, and should be considered for preoperative nutritional support



Medication management

Ensure you know what the patient takes and when – not what they should be taking WRITE IT DOWN

Remember to include over the counter remedies, supplements, vitamins and herbs – they won't tell you about these unless you ask

FLORENCE



FLORENCE

Avoid starting new prescriptions for benzodiazepines and consider reducing benzodiazepines when possible. Ensure that pain is adequately controlled to reduce risk for developing postoperative delirium.

Use caution when prescribing antihistamine H1 antagonists (especially diphenhydramine/Benadryl) and other medications with strong anticholinergic effects. When possible, nonessential medications should be discontinued perioperatively and the addition of new medications should be kept to a minimum. Advance care directives / goals of care planning

Describe the expected postoperative course and possible complications

If relevant, include discussion of possible functional decline and need for rehabilitation or nursing home care during the informed consent process. Determine the patient's family and social support systems, which are of significant importance for discharge disposition.

FLORENC

If there is concern of an insufficient family or social support system, consider preoperative referral to a social worker.

Blood tests

Routine sets of preoperative screening tests are NOT recommended. Three exceptions are hemoglobin, renal function tests, and albumin, which are indicated for all geriatric surgical patients.

Preoperative *diagnostic* tests should be performed selectively and limited to higher risk patients who can be identified based on history and physical examination, known comorbidities, and the type of procedure to be performed.

Normal laboratory values obtained up to 4 months before surgery can be used safely as preoperative tests as long as no substantial change in the patient's clinical status has occurred.

	ICS 2017
- O	FLOREN

tive tests	Indications
sbin	Recommended for all geriatric surgical patients, especially those:
	Undergoing operations with anticipated clinically significant blood loss or transfusion requirement.
	With suspected or known severe anemia.
nction tests urea	Recommended for all geriatric surgica patients, especially those:
en. ime)	Undergoing major surgery.*
	With diabetes, hypertension, cardiovascular disease, or who use medications that affect renal function (angiotensin-converting ensyme (ACE) inhibitors, NSAIDS).
bumin	Recommended for all geriatric surgica patients, especially those:
	With known liver disease, multiple serious chronic illnesses, and recent major illness.
	Undergoing major surgery.
	Likely to have malnutrition.

Preopen

(blood nitroge

Serum all

FLORENCE

Preoperative tests for selected patients

Preoperative tests	Indications*
White blood cell count (WBC)	Known or suspected infection or myeloproliferative disease, or at high risk for leukopenia from drugs or other known disease. ^{35,31}
	May be included as part of a complete blood count.
Platelet count	High likelihood of thrombocytopenia or thrombocytosis.
	May be included as part of a complete blood count.
Coagulation tests (PT/INR/PTT)	History of bleeding disorders, on medications affecting coagulation, on warfarin, or on hemodialysis. ^{31,10,11,210}
	Undergoing specific types of surgery, such as arterial reconstruction, cardiac surgery, cancer operations, and ones in which small amount of bleeding can cause dramatic complications (neurosurgical or orthopaedic spine procedures). ^{11,150}
	Malnutrition, malabsorption, or liver disease. (1.100/11.11)
Electrolytes (Na, K, Cl, CO ₂)	Baseline renal insufficiency, congestive heart failure.
	Taking diuretics, digoxin, angiotensin-converting enzyme (ACE) inhibitors, or other medications that increase likelihood of abnormal results. ^{11,111}
Serum glucose	Known or suspected diabetes, or obesity.201
Urinalysis	Suspected urinary tract infection ^{11,11} , known diabetes ¹¹ , or undergoing urogenital surgery, ¹⁰

Mobility

Normal medications

Oral intake

Catheters and cannulae out

As soon as possible

Regular analgesia, not prn Consider non-drug measures for pain relief

FLORENCE

In acute general surgery in older patients, patients with delayed mobilization, after adjusting for age, sex, Charlson Comorbidity Index, medications, haemoglobin, and frailty:

delayed mobilization was associated with 2.7-times greater risk of 30-day readmission or death (adjusted odds ratio [aOR] 2.73, 95% Cl 1.25–5.98, P = 0.01; C-statistic = 0.76, 95% Cl 0.67–0.85)



EL ORENCE

No studies have been done regarding gynaecological surgery in institutionalised elderly women. (Level 4)

Exogenous administration of oestrogen is ineffective in promoting wound healing after gynaecological surgery in older women. (Level 3)

Injection of bulking agents for SUI appears to give minor benefit in women, however the technique is minimally invasive and age does not appear to correlate with outcomes. (Level 3)

Injection of onabotulinumtoxinA might be an option in patients with idiopathic or neurogenic overactive bladder although risk of residual urine and a lower long-term success rate have been described. (Level 3)

agg, A. et al. "Incontinence in frail older persons" in Incontinence, Report of the 6th ICI 2017. ICS. Bristo

ELORENC

No studies evaluate functional or quality of life outcomes after UI surgery in frail older persons (Level 4) . Risks of morbidity and mortality for frail patients undergoing anti-UI procedures are similar to those of other major non-cardiac surgical procedures. (Level 2) Surgical mortality risks are still low in elderly persons, and when deaths do occur, they are often due to cardiac or cancer complications. (Level 2-3) Operative mortality is inconsistently associated with increased age, and most studies do not uniformly control for comorbid conditions (Level 2-3)

Some case series and waitlist-controlled trials suggest that minimally invasive surgical approaches may be useful in older adults, yet these trials may have little to do with whether surgical treatments are appropriate in the frail elderly (Level 3)

Wagg, A. et al. "Incontinence in frail older persons" in Incontinence, Report of the 6th ICI 2017. ICS. Bristo

ELORENCE

BJUI

ent of a ward-based eriatric liaison service for older urological urgical patients: Proactive care of Older People ndergoing Surgery (POPS)-Urology

Phase 1 daily board round, weekly multidisciplinary meeting, and targeted geriatrician-led ward rounds for elective and emergency urology patients aged ≥65 years

Phase 2 quality improvement project involving Plan-Do-Study-Act cycles and qualitative staff surveys in order to create a Geriatric Surgical Checklist to standardize the intervention in Phase 1, improve equity of care by extending it to all ages, improve team- working and streamline handovers for multidisciplinary staff

BJU Int. 2016 May 11. doi: 10.1111/bju.13526

ELORENCE

Phase 1 included 112 patients in the control month and 130 in the intervention month.

length of inpatient stay was reduced by 19% (mean 4.9 vs 4.0 days; P = 0.01)

total postoperative complications were lower (risk ratio 0.24 [95% confidence interval 0.10, 0.54]; P = 0.001).

A non-significant trend was seen towards fewer cancellations of surgery (10 vs 5%; P = 0.12) and 30-day readmissions (8 vs 3%; P = 0.07).

ELORENCE

In Phase 2, questionnaires repeated at intervals showed that the GSCL helped staff to

- understand their role better in multidisciplinary meetings
- · improve their confidence to raise issues
- reduce duplication of handovers and standardized identification of geriatric issues.

Equity of care was improved by providing the intervention to patients of all ages, despite which the time taken for the daily board round did not lengthen

Summary

ELORENCI

Proactive preoperative assessment and timely intervention and,

Proactive post operative mobilization can improve outcomes for older persons undergoing surgery